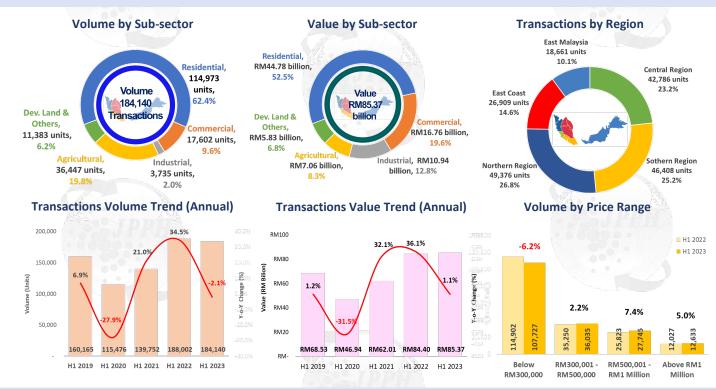




#### **Market Activity: Property Transactions**



#### **Construction Activity**







#### **Market Status: Residential Newly Launched**

# Unit Launched & Sold UNITS LAUNCHED SALES PERFORMANCE Sold 1,696 units @31.1% 11,092 units Sold 3,638 units @ 32.8% 5,334 units SOLD @ 32.2%

# Price Range Below RM300,000 3,415 units (20.7%)

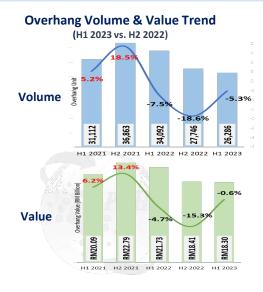




4 Above RM1 Million 1,278 units (7.7%)



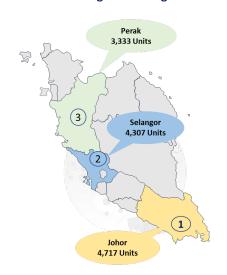
#### **Market Status: Residential**



#### **Overhang by Price Range**



#### **States with High Overhang Unit**



#### **Unsold Under Construction**



#### By Price (unit)

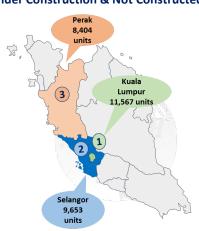
Price Range	Terraced House	High-Rise
Below RM300k	10,037	10,930
RM300K-RM500K	4,621	7,809
RM500K – RM1 Mil	3,495	6,243
Above RM1 Mil	406	2,706

#### **Unsold Not Constructed**



Price Range	Terraced House	High-Rise
Below RM300k	1,337	2,215
RM300K- RM500K	533	762
RM500K – RM1 Mil	294	1,839
Above RM1 Mil	107	124

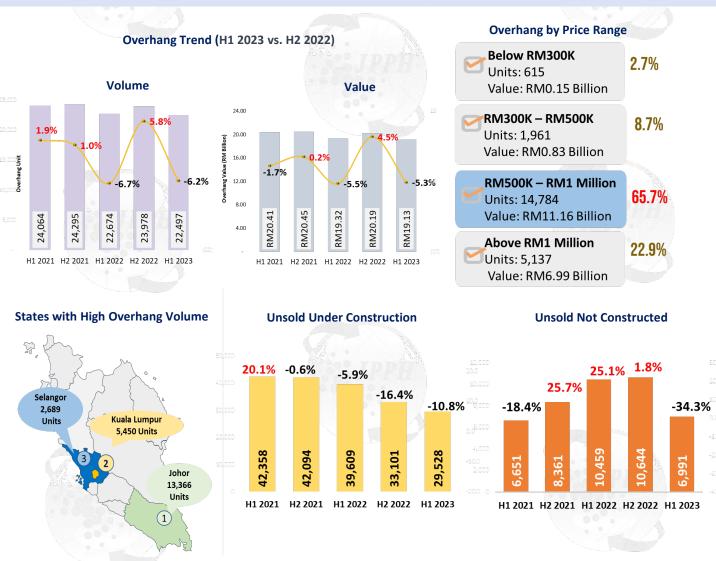
### States with High Unsold Unit (Under Construction & Not Constructed)



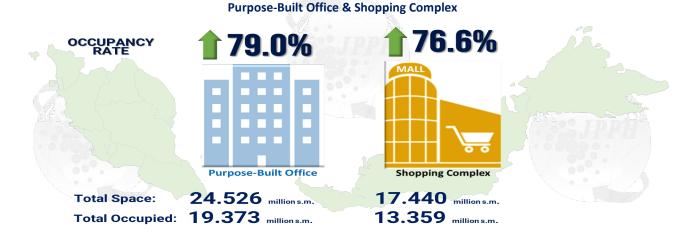




#### **Market Status: Serviced Apartment**



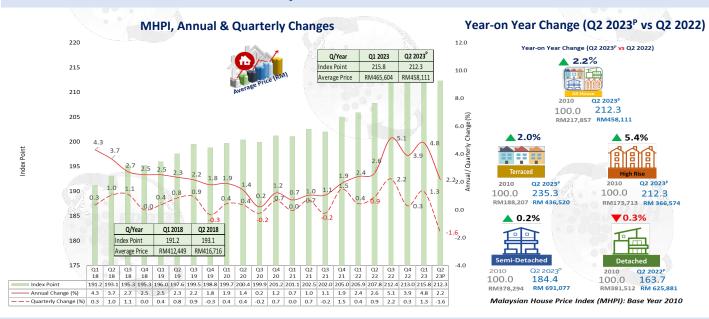
#### **Supply & Occupancy**



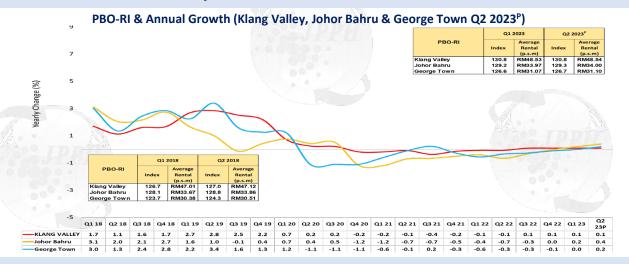




#### **Malaysian House Price Index**



#### **Purpose-Built Office Rental Index**



#### **Shopping Centre Rental Index**

#### KV SC-RI by Category Q1 2015 - Q2 2023P

